



OKLAHOMA HORSE RACING COMMISSION AUDIT REPORT OF GAMING OPERATIONS WILL ROGERS DOWNS AND REMINGTON PARK

Contract Audit

March 2021



State Auditor & Inspector

OKLAHOMA HORSE RACING COMMISSION AUDIT REPORT OF GAMING OPERATIONS WILL ROGERS DOWNS AND REMINGTON PARK MARCH 2021

This publication, issued by the Oklahoma State Auditor and Inspector's Office as authorized by 74 O.S. § 212, has not been printed, but is available on the agency's website (www.sai.ok.gov) and in the Oklahoma Department of Libraries Publications Clearinghouse Digital Collection (http://digitalprairie.ok.gov/cdm/search/collection/audits/) pursuant to 65 O.S. § 3-114.



Cindy Byrd, CPA | State Auditor & Inspector 2300 N. Lincoln Blvd., Room 123, Oklahoma City, OK 73105 | 405.521.3495 | www.sai.ok.gov

April 12, 2021

TO THE MEMBERS OF THE OKLAHOMA HORSE RACING COMMISSION

Transmitted herewith is the Audit Report of Gaming Operations for Will Rogers Downs and Remington Park for the month of March 2021. The report is the result of our monitoring and data accumulation in accordance with the State Auditor and Inspector's contract with the Oklahoma Horse Racing Commission (OHRC) and Title 3A of the Oklahoma Statutes for Gaming.

The goal of the State Auditor and Inspector is to promote accountability and fiscal integrity in state and local government. Maintaining our independence as we provide this service to the taxpayers of Oklahoma is of utmost importance.

We wish to take this opportunity to express our appreciation for the assistance and cooperation extended to our Office during our engagement.

Sincerely,

CINDY BYRD, CPA OKLAHOMA STATE AUDITOR & INSPECTOR



TABLE OF CONTENTS

PAGE

STATE AUDITOR AND INSPECTOR LETTER	4
TOTAL GAMING REVENUE	5
COMPARISON OF PRIOR MONTH AND PRIOR YEAR	6
YEAR TO DATE GAMING TOTALS	7
WILL ROGERS DOWNS REVENUE	8
REMINGTON PARK REVENUE	9
PRIOR TWELVE MONTH GRAPH	10



TO THE MEMBERS OF THE OKLAHOMA HORSE RACING COMMISSION

We performed an audit in accordance with the OHRC Gaming Contract and Title 3A of the Oklahoma Statutes for Gaming. The information presented in this report is derived from gaming data obtained from the gaming vendors and licensees located at Will Rogers Downs and Remington Park for the month of March 2021.

Because our procedures do not constitute an audit conducted in accordance with generally accepted auditing standards, we do not express such an opinion on the information. This report relates only to this information and does not extend to any financial statements of the racetracks or racinos.

In planning and performing these procedures, we considered the internal control structure of the gaming departments; however, our procedures were substantially less in scope than the procedures we would have applied if we had been engaged to express an opinion on the internal controls. Accordingly, we do not express an opinion on their internal control structure.

Sincerely,

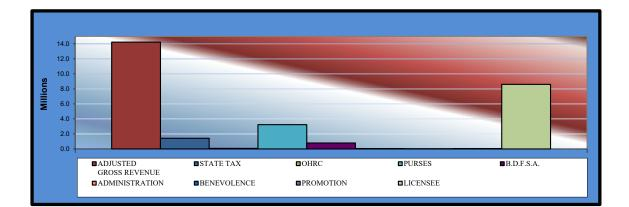
CINDY BYRD, CPA OKLAHOMA STATE AUDITOR & INSPECTOR

April 12, 2021



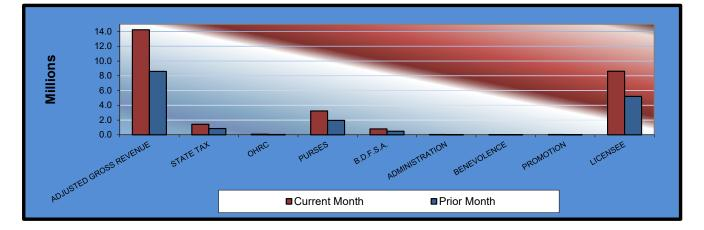
Gaming at Oklahoma Horse Racing Tracks Will Rogers Downs and Remington Park Total Gaming Revenue March 2021

	TOTAL	WILL ROGERS DOWNS	REMINGTON PARK
Gaming Days This Month	62	31	31
Adjusted Gross Revenue	<u>\$14,231,414.34</u>	<u>\$2,072,445.20</u>	<u>\$12,158,969.14</u>
State Tax			
General Revenue Fund	170,776.96	24,869.33	145,907.63
Education Reform	1,252,364.46	182,375.18	1,069,989.28
Oklahoma Horse Racing Commission	71,157.06	10,362.22	60,794.84
Purse Fund			
Purses			
Thoroughbred	1,715,258.13	223,124.64	1,492,133.49
Quarterhorse	1,351,860.75	204,274.45	1,147,586.30
Paint & Appaloosa	162,867.27	22,697.15	140,170.12
Breeding Development Fund			
Special Account			
Thoroughbred	298,225.83	26,928.83	271,297.00
Quarterhorse	460,274.81	20,773.67	439,501.14
Paint & Appaloosa	38,481.12	2,308.19	36,172.93
<u>Administration</u>			
Thoroughbred	20,651.12	2,564.65	18,086.47
Quarterhorse	18,586.01	2,308.19	16,277.82
Paint & Appaloosa	2,065.12	256.47	1,808.65
Benevolence			
Thoroughbred	10,325.56	1,282.33	9,043.23
Quarterhorse	9,293.00	1,154.09	8,138.91
Paint & Appaloosa	1,032.55	128.23	904.32
Promotions		0 504 05	10 000 17
Thoroughbred	20,651.12	2,564.65	18,086.47
Quarterhorse	18,586.01	2,308.19	16,277.82
Paint & Appaloosa	2,065.12	256.47	1,808.65
Licensee	\$8,606,892.34	\$1,341,908.27	\$7,264,984.07



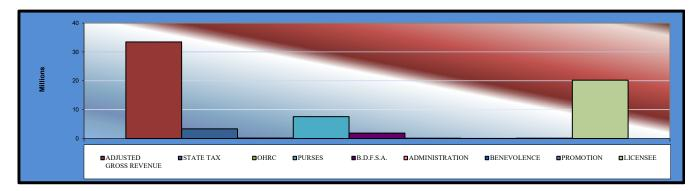
Gaming at Oklahoma Horse Racing Tracks Will Rogers Downs and Remington Park Comparison of Prior Month and Prior Year March 2021

Gaming Days	<u>TOTAL</u> 62	PRIOR <u>MONTH</u> 53	% <u>CHANGE</u> 16.98%	March <u>2020</u> 33	% <u>CHANGE</u> 87.88%
Adjusted Gross Revenue	\$14,231,414.34	\$8,604,109.29	65.40%	\$6,583,394.30	116.17%
State Tax					
General Revenue Fund	170,776.96	103,249.31	65.40%	79,000.73	116.17%
Education Reform	1,252,364.46	757,161.62	65.40%	579,338.70	116.17%
Oklahoma Horse Racing					
Commission	71,157.06	43,020.54	65.40%	32,916.97	116.17%
Purse Fund					
Purses					
Thoroughbred	1,715,258.13	1,038,190.38	65.22%	776,811.79	120.81%
Quarterhorse	1,351,860.75	816,990.45	65.47%	625,339.72	116.18%
Paint & Appaloosa	162,867.27	98,511.99	65.33%	75,345.27	116.16%
Breeding Development Fund					
Special Account					
Thoroughbred	298,225.83	181,027.15	64.74%	154,766.64	92.69%
Quarterhorse	460,274.81	280,305.31	64.20%	213,080.89	116.01%
Paint & Appaloosa	38,481.12	23,409.76	64.38%	17,812.58	116.03%
Administration					
Thoroughbred	20,651.12	12,504.80	65.15%	9,554.65	116.14%
Quarterhorse	18,586.01	11,254.32	65.15%	8,599.18	116.14%
Paint & Appaloosa	2,065.12	1,250.48	65.15%	955.46	116.14%
<u>Benevolence</u>					
Thoroughbred	10,325.56	6,252.40	65.15%	4,777.33	116.14%
Quarterhorse	9,293.00	5,627.16	65.15%	4,299.60	116.14%
Paint & Appaloosa	1,032.55	625.24	65.14%	477.73	116.14%
Promotions					
Thoroughbred	20,651.12	12,504.80	65.15%	9,554.65	116.14%
Quarterhorse	18,586.01	11,254.32	65.15%	8,599.18	116.14%
Paint & Appaloosa	2,065.12	1,250.48	65.15%	955.46	116.14%
Licensee	\$8,606,892.34	\$5,199,718.78	65.53%	\$3,981,207.77	116.19%



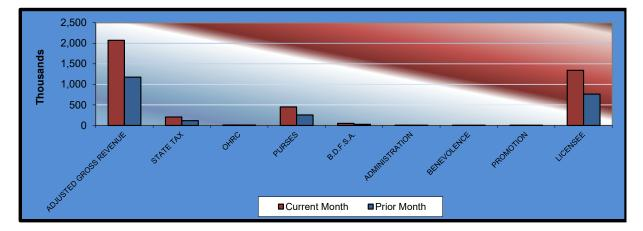
Gaming at Oklahoma Horse Racing Tracks Will Rogers Downs and Remington Park Year to Date Gaming Totals Comparison March 2021

Gaming Days This Year	WILL ROGERS <u>DOWNS</u> 87	REMINGTON PARK 90	2021 <u>TOTAL</u> 177	2020 <u>TOTAL</u> 167	% <u>CHANGE</u> 5.99%
Adjusted Gross Revenue	<u>\$4,854,793.71</u>	<u>\$28,600,392.66</u>	<u>\$33,455,186.37</u>	<u>\$30,034,957.34</u>	11.39%
State Tax					
General Revenue Fund	58,257.51	343,204.72	401,462.23	360,419.49	11.39%
Education Reform	427,221.85	2,516,834.55	2,944,056.40	2,643,076.25	11.39%
Oklahoma Horse Racing Commission	24,273.96	143,001.96	167,275.92	150,174.79	11.39%
Purse Fund					
Purses					
Thoroughbred	522,679.24	3,509,804.43	4,032,483.67	3,542,339.72	13.84%
Quarterhorse	478,521.84	2,699,358.66	3,177,880.50	2,853,516.42	11.37%
Paint & Appaloosa	53,169.07	329,708.90	382,877.97	343,663.50	11.41%
Breeding Development Fund					
Special Account					
Thoroughbred	63,081.97	638,146.26	701,228.23	704,397.68	-0.45%
Quarterhorse	48,663.24	1,033,796.95	1,082,460.19	968,547.28	11.76%
Paint & Appaloosa	5,407.03	85,086.17	90,493.20	81,010.25	11.71%
Administration					
Thoroughbred	6,007.81	42,543.09	48,550.90	43,556.29	11.47%
Quarterhorse	5,407.03	38,288.78	43,695.81	39,200.66	11.47%
Paint & Appaloosa	600.79	4,254.31	4,855.10	4,355.62	11.47%
Benevolence					
Thoroughbred	3,003.91	21,271.54	24,275.45	21,778.15	11.47%
Quarterhorse	2,703.51	19,144.39	21,847.90	19,600.33	11.47%
Paint & Appaloosa	300.39	2,127.15	2,427.54	2,177.81	11.47%
Promotions					
Thoroughbred	6,007.81	42,543.09	48,550.90	43,556.29	11.47%
Quarterhorse	5,407.03	38,288.78	43,695.81	39,200.66	11.47%
Paint & Appaloosa	600.79	4,254.31	4,855.10	4,355.62	11.47%
Licensee	\$3,143,478.93	\$17,088,734.62	\$20,232,213.55	\$18,170,030.53	11.35%



Gaming at Oklahoma Horse Racing Tracks Will Rogers Downs and Remington Park Will Rogers Downs Revenue March 2021

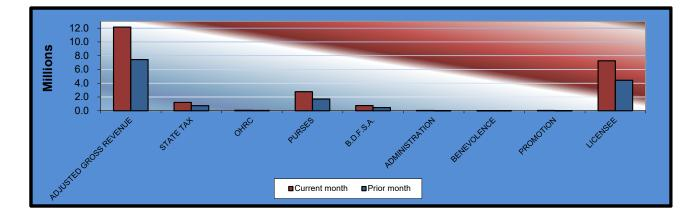
<u>Will Rogers Downs</u> Gaming Days	CURRENT MONTH 31	PRIOR MONTH 25	% <u>CHANGE</u> 24.00%	March <u>2020</u> 16	% <u>CHANGE</u> 93.75%
Adjusted Gross Revenue	\$2,072,445.20	\$1,175,269.52	76.34%	\$952,593.51	117.56%
State Tax					
General Revenue Fund	24,869.33	14,103.23	76.34%	11,431.12	117.56%
Education Reform	182,375.18	103,423.72	76.34%	83,828.23	117.56%
Oklahoma Horse Racing					
Commission	10,362.22	5,876.34	76.34%	4,762.97	117.56%
Purse Fund					
Purses					
Thoroughbred	223,124.64	126,532.45	76.34%	102,558.60	117.56%
Quarterhorse	204,274.45	115,842.63	76.34%	93,894.17	117.56%
Paint & Appaloosa	22,697.15	12,871.40	76.34%	10,432.69	117.56%
Breeding Development Fund					
Special Account					
Thoroughbred	26,928.83	15,271.16	76.34%	12,377.76	117.56%
Quarterhorse	20,773.67	11,780.61	76.34%	9,548.56	117.56%
Paint & Appaloosa	2,308.19	1,308.96	76.34%	1,060.95	117.56%
Administration					
Thoroughbred	2,564.65	1,454.40	76.34%	1,178.83	117.56%
Quarterhorse	2,308.19	1,308.96	76.34%	1,060.95	117.56%
Paint & Appaloosa	256.47	145.44	76.34%	117.88	117.57%
<u>Benevolence</u>					
Thoroughbred	1,282.33	727.20	76.34%	589.42	117.56%
Quarterhorse	1,154.09	654.48	76.34%	530.48	117.56%
Paint & Appaloosa	128.23	72.72	76.33%	58.94	117.56%
Promotions					
Thoroughbred	2,564.65	1,454.40	76.34%	1,178.83	117.56%
Quarterhorse	2,308.19	1,308.96	76.34%	1,060.95	117.56%
Paint & Appaloosa	256.47	145.44	76.34%	117.88	117.57%
Licensee	\$1,341,908.27	\$760,987.02	76.34%	\$616,804.30	117.56%



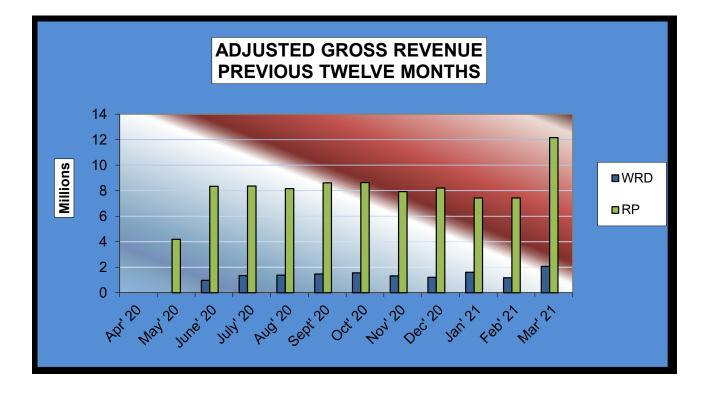
Page 8

Gaming at Oklahoma Horse Racing Tracks Will Rogers Downs and Remington Park Remington Park Revenue March 2021

<u>Remington Park</u> Gaming Days	CURRENT MONTH 31	PRIOR MONTH 28	% <u>CHANGE</u> 10.71%	March <u>2020</u> 17	% <u>CHANGE</u> 82.35%
Adjusted Gross Revenue	\$12,158,969.14	\$7,428,839.77	63.67%	\$5,630,800.79	115.94%
State Tax					
General Revenue Fund	145,907.63	89,146.08	63.67%	67,569.61	115.94%
Education Reform	1,069,989.28	653,737.90	63.67%	495,510.47	115.94%
Oklahoma Horse Racing					
Commission	60,794.84	37,144.20	63.67%	28,154.00	115.94%
Purse Fund					
Purses					
Thoroughbred	1,492,133.49	911,657.93	63.67%	674,253.19	121.30%
Quarterhorse	1,147,586.30	701,147.82	63.67%	531,445.55	115.94%
Paint & Appaloosa	140,170.12	85,640.59	63.67%	64,912.58	115.94%
Breeding Development Fund					
Special Account					
Thoroughbred	271,297.00	165,755.99	63.67%	142,388.88	90.53%
Quarterhorse	439,501.14	268,524.70	63.67%	203,532.33	115.94%
Paint & Appaloosa	36,172.93	22,100.80	63.67%	16,751.63	115.94%
Administration					
Thoroughbred	18,086.47	11,050.40	63.67%	8,375.82	115.94%
Quarterhorse	16,277.82	9,945.36	63.67%	7,538.23	115.94%
Paint & Appaloosa	1,808.65	1,105.04	63.67%	837.58	115.94%
<u>Benevolence</u>					
Thoroughbred	9,043.23	5,525.20	63.67%	4,187.91	115.94%
Quarterhorse	8,138.91	4,972.68	63.67%	3,769.12	115.94%
Paint & Appaloosa	904.32	552.52	63.67%	418.79	115.94%
Promotions					
Thoroughbred	18,086.47	11,050.40	63.67%	8,375.82	115.94%
Quarterhorse	16,277.82	9,945.36	63.67%	7,538.23	115.94%
Paint & Appaloosa	1,808.65	1,105.04	63.67%	837.58	115.94%
Licensee	\$7,264,984.07	\$4,438,731.76	63.67%	\$3,364,403.47	115.94%



Gaming at Oklahoma Horse Racing Tracks Will Rogers Downs and Remington Park Prior Twelve Month Graph March 2021







Cindy Byrd, CPA | State Auditor & Inspector 2300 N. Lincoln Blvd., Room 123, Oklahoma City, OK 73105 | 405.521.3495 | www.sai.ok.gov